

Applications in Macroeconomics

CHAPTER	CHAPTER-OPENING STORIES	GLOBAL COMPARISONS		
1: First Principles, 5	1: Common Ground, 5			
2: Economic Models: Trade-offs and Trade, 25	2: From Kitty Hawk to Dreamliner, 25	2: Pajama Republics, 37		
3: Supply and Demand, 67	3: NEW: A Natural Gas Boom, 67	3: Pay More, Pump Less, 71		
4: Price Controls and Quotas: Meddling with Markets, 103	4: Big City, Not-So-Bright Ideas, 103	4: Check Out Our Low, Low Wages!, 116		
5: International Trade, 131	5: NEW: The Everywhere Phone, 131 5: Productivity and Wages Around World, 137			
6: Macroeconomics: The Big Picture, 169	6: NEW: The Pain in Spain, 169	6: NEW: Slumps Across the Atlantic, 177		
7: GDP and the CPI: Tracking the Macroeconomy, 191	7: The New #2, 191	7: GDP and the Meaning of Life, 204		
8: Unemployment and Inflation, 217	8: NEW: Hitting the Braking Point, 217	8: Natural Unemployment Around the OECD, 230		
9: Long-Run Economic Growth, 245	9: NEW: Airpocalypse Now, 245	9: NEW: What's the Matter with Italy? 260		
10: Savings, Investment Spending, and the Financial System, 279	10: Funds for Facebook, 279	10: NEW: Bonds Versus Banks, 299		
11: Income and Expenditure, 317	11: From Boom to Bust, 317			
12: Aggregate Demand and Aggregate Supply, 349	12: NEW: What Kind of Shock?, 349	12: Supply Shocks of the Twenty-first Century, 372		
13: Fiscal Policy, 385	13: How Big Is Big Enough?, 385	13: The American Way of Debt, 404		
14: Money, Banking, and the Federal Reserve System, 419	14: NEW: Funny Money, 419	14: The Big Moneys, 421		
15: Monetary Policy, 455	15: NEW: The Most Powerful Person in Government, 455	15: Inflation Targets, 470		
16: Inflation, Disinflation, and Deflation, 485	16: Bringing a Suitcase to the Bank, 485	16: Disinflation Around the World, 502		
17: Crises and Consequences, 513	17: From Purveyor of Dry Goods to Destroyer of Worlds, 513			
18: Macroeconomics: Events and Ideas, 539	18: A Tale of Two Slumps, 539			
19: Open-Economy Macroeconomics, 563	19: Switzerland Doesn't Want Your Money, 563	19: Big Surpluses, 569		

ECONOMICS IN ACTION

- 1: Boy or Girl? It Depends on the Cost, 10 Restoring Equilibrium on the Freeways, 17 Adventures in Babysitting, 20
- 2: Rich Nation, Poor Nation, 39 Economists, Beyond the Ivory Tower, 43
- 3: Beating the Traffic, 78 = Only Creatures Small and Pampered, 85 = The Price of Admission, 89 = NEW: The Cotton Panic and Crash of 2001, 95
- **4:** NEW: Price Controls in Venezuela: "You Buy What They Have," 110 NEW: The Rise and Fall of the Unpaid Intern, 116 NEW: Crabbing, Quotas, and Saving Lives in Alaska, 122
- **5:** NEW: How Hong Kong Lost Its Shirts, 140 Trade, Wages, and Land Prices in the Nineteenth Century, 147 Trade Protection in the United States, 151 Beefing Up Exports, 156
- 6: Fending Off Depression, 172 Comparing Recessions, 178 A Tale of Two Countries, 180 A Fast (Food) Measure of Inflation, 182 NEW: Spain's Costly Surplus, 184
- 7: Creating the National Accounts, 201 Miracle in Venezuela?, 205 Indexing to the CPI. 209
- 8: Failure to Launch, 223 Structural Unemployment in East Germany, 232 Israel's Experience with Inflation, 239
- 9: India Takes Off, 249 NEW: Is the End of Economic Growth in Sight?, 256 NEW: Why Did Britain Fall Behind?, 262 Are Economies Converging?, 266 NEW: The Cost of Limiting Carbon, 272
- 10: Sixty Years of U.S. Interest Rates, 292 Banks and the South Korean Miracle, 300 The Great American Housing Bubble, 306
- **11:** NEW: Sand State Slump, 320 Famous First Forecasting Failures, 326 Interest Rates and the U.S. Housing Boom, 331 Inventories and the End of a Recession, 339
- **12:** Moving Along the Aggregate Demand Curve, 1979–1980, 358 NEW: Sticky Wages in the Great Recession, 367 Supply Shocks Versus Demand Shocks in Practice, 375 Is Stabilization Policy Stabilizing?, 378
- 13: What Was in the Recovery Act?, 392 NEW: Austerity and the Multiplier, 396 Europe's Search for a Fiscal Rule, 401 NEW: Are We Greece?, 409
- **14:** The History of the Dollar, 425 It's a Wonderful Banking System, 429 Multiplying Money Down, 434 The Fed's Balance Sheet, Normal and Abnormal, 440 Regulation After the 2008 Crisis, 447
- **15:** A Yen for Cash, 460 The Fed Reverses Course, 466 What the Fed Wants, the Fed Gets, 471 International Evidence of Monetary Neutrality, 475
- **16:** Zimbabwe's Inflation, 491 NEW: The Phillips Curve in the Great Recession, 499 The Great Disinflation of the 1980s, 503 NEW: Is Europe Turning Japanese?, 506
- 17: The Day the Lights Went Out at Lehman, 517 Erin Go Broke, 522 Banks and the Great Depression, 527 NEW: If Only It Were the 1930s, 532 Bent Breaks the Buck, 534
- **18:** When Did the Business Cycle Begin?, 540 The End of the Great Depression, 544 The Fed's Flirtation with Monetarism, 550 NEW: The 1970s in Reverse, 553 NEW: Lats of Luck, 558
- 19: The Golden Age of Capital Flows, 572 Low-Cost America, 580 China Pegs the Yuan, 585 NEW: The Little Currency That Could, 589

BUSINESS CASES

- **1:** How Priceline.com Revolutionized the Travel Industry, 21
- 2: Efficiency, Opportunity Cost, and the Logic of Lean Production at Boeing, 45
- 3: NEW: An Uber Way to Get a Ride, 97
- 4: Medallion Financial: Cruising Right Along, 124
- 5: Li & Fung: From Guangzhou to You, 158
- **6:** NEW: The Business Cycle and the Decline of Montgomery Ward, 186
- 7: Getting a Jump on GDP, 211
- 8: NEW: Day Labor in the Information Age, 240
- 9: NEW: How Boeing Got Better, 274
- **10:** NEW: Grameen Bank: Banking Against Poverty, 308
- 11: What's Good for America Is Good for GM, 341
- 12: NEW: Slow Steaming, 380
- 13: NEW: Here Comes the Sun, 411
- **14:** The Perfect Gift: Cash or a Gift Card?, 449
- 15: PIMCO Bets on Cheap Money, 477
- **16:** Licenses to Print Money, 508

19: NEW: A Yen for Japanese Cars, 591



MACROECONOMICS

FOURTH EDITION

Paul Krugman

Princeton University

Robin Wells



Vice President, Editorial: Charles Linsmeier

Publisher: Shani Fisher

Marketing Manager: Tom Digiano Marketing Assistant: Alex Kaufman

Executive Development Editor: Sharon Balbos

Consultant: Ryan Herzog

Executive Media Editor: Rachel Comerford

Media Editor: Lukia Kliossis Editorial Assistant: Carlos Marin

Director of Editing, Design, and Media Production:

Tracey Kuehn

Managing Editor: Lisa Kinne Project Editor: Jeanine Furino

Senior Design Manager: Vicki Tomaselli

Cover Design: Brian Sheridan, Hothouse Designs, Inc.

Illustrations: TSI evolve, Network Graphics Illustration Coordinator: Janice Donnola

Photo Editor: Cecilia Varas Photo Researcher: Elyse Rieder

Production Managers: Barbara Anne Seixas,

Stacey Alexander

Supplements Project Editor: Edgar Bonilla

Composition: TSI evolve

Printing and Binding: RR Donnelley

ISBN-13: 978-1-4641-1037-5 ISBN-10: 1-4641-1037-9

Library of Congress Control Number: 2015930274

 $\ \odot$ 2015, 2013, 2009, 2006 by Worth Publishers All rights reserved.

Printed in the United States of America

First printing

Worth Publishers 41 Madison Avenue New York, NY 10010 www.worthpublishers.com

Cover Photos Credits

Central Photo: Lobby in the rush hour is made in the manner of blur and a blue tonality: blurAZ/Shutterstock

First Row (left to right): Female Korean factory worker: *Image Source/Getty Images*; Market food: *Izzy Schwartz/Getty Images*; High gas prices in Fremont, California: *Mpiotti/Getty Images*

Second Row: Red sports car: *Shutterstock;* View of smoking coal power plant: *iStockphoto/Thinkstock;* Lab technician using microscope: *Jim Arbogast/Getty Images*

Third Row: Lightbulbs in box: @fStop/Alamy; Market food: Izzy Schwartz/Getty Images

Fourth Row: Set of coloured flags of many nations of the world: © FC_Italy/ Alamy; Stack of cargo containers at sunrise in an intermodal yard: Shutterstock; Depression era photo of man holding sign: The Image Works

Fifth Row: Stock market quotes from a computer screen: Stephen VanHorn/Shutterstock; Portrait of a college student on campus: pkchai/Shutterstock; Peaches: Stockbyte/Photodisc

Sixth Row: Rear view of people window shopping: *Thinkstock;* Power plant pipes: *Corbis;* Power lines: *Brand X Pictures;* Three students taking a test: © *Royalty-Free/Corbis;* Paper money: *Shutterstock*

Seventh Row: Woman from the Sacred Valley of the Incas: hadynyah/Getty Images; Paint buckets with various colored paint: Shutterstock; Close up of hands woman using her cell phone: Shutterstock; Paper money: Shutterstock

Eighth Row: Cows: Stockbyte/Photodisc; Wind turbine farm over sunset: Ted Nad/ Shutterstock; Wall Street sign: thinkstock; Busy shopping street Center Gai Shibuya, Tokyo: Tom Bonaventure/Photographer's Choice RF/Getty Images; Paper money: Shutterstock

Ninth/Tenth Rows: Waiter in Panjim: Steven Miric/Getty Images; Group of friends carrying shopping bags on city street: Monkey Business Images/Shutterstock; Set of coloured flags of many nations of the world: © FC_Italy/Alamy; Soybean Field: Fotokostic/Shutterstock; Drilling rig workers: Istockphoto; Tropical fish and hard corals in the Red Sea, Egypt: Vlad61/Shutterstock; Modern train on platform: Shutterstock

Eleventh/Twelfth Rows: Paper money: Shutterstock; View of smoking coal power plant: iStockphoto/Thinkstock; Welder: Tristan Savatier/Getty Images; container ship: EvrenKalinbacak/Shutterstock; Market food: Izzy Schwartz/Getty Images; Modern train on platform: Shutterstock

Thirteenth Row: Printing U.S. dollar banknotes: *Thinkstock*; Stock market quotes from a computer screen: *Stephen VanHorn/Shutterstock*

To beginning students everywhere, which we all were at one time.



ABOUT THE AUTHORS

Paul Krugman, recipient of the 2008 Nobel Memorial Prize in Economic Sciences, taught at Princeton University for 14 years and, as of June 2015, he will have joined the faculty of the Graduate Center of the City University of New York. In his new position, he is associated with the Luxembourg Income Study, which tracks and analyzes income inequality around the world. He received his BA from Yale and his PhD from MIT. Before Princeton, he taught at Yale, Stanford, and MIT. He also spent a year on the staff of the Council of Economic Advisers in 1982–1983. His research has included pathbreaking work on international trade, economic geography, and currency crises. In 1991,



Ligaya Franklin

Krugman received the American Economic Association's John Bates Clark medal. In addition to his teaching and academic research, Krugman writes extensively for nontechnical audiences. He is a regular op-ed columnist for the *New York Times*. His best-selling trade books include *End This Depression Now!*, *The Return of Depression Economics and the Crisis of 2008*, a history of recent economic troubles and their implications for economic policy, and *The Conscience of a Liberal*, a study of the political economy of economic inequality and its relationship with political polarization from the Gilded Age to the present. His earlier books, *Peddling Prosperity* and *The Age of Diminished Expectations*, have become modern classics.

Robin Wells was a Lecturer and Researcher in Economics at Princeton University. She received her BA from the University of Chicago and her PhD from the University of California at Berkeley; she then did postdoctoral work at MIT. She has taught at the University of Michigan, the University of Southampton (United Kingdom), Stanford, and MIT.

BRIEF CONTENTS

Present Value 313

Preface xvii		PART 5	Short-Run Economic Fluctuations
PART 1	What Is Economics?	Chapter 11	Income and Expenditure 317
Introduction	The Ordinary Business of Life 1	Appendix	Deriving the Multiplier Algebraically 347
Chapter 1	First Principles 5	Chapter 12	Aggregate Demand and Aggregate
Chapter 2	Economic Models: Trade-offs and Trade 25		Supply 349
Appendix	Graphs in Economics 51	PART 6	Stabilization Policy
PART 2	Supply and Demand	Chapter 13	Fiscal Policy 385
		Appendix	Taxes and the Multiplier 417
Chapter 3	Supply and Demand 67 Price Controls and Quotas: Meddling	Chapter 14	Money, Banking, and the Federal Reserve System 419
Chapter 4	with Markets 103	Chapter 15	Monetary Policy 455
Chapter 5	International Trade 131 Consumer and Producer Surplus 163	Appendix	Reconciling the Two Models of the Interest Rate 481
Appendix	Consumer and Froducer Surplus 103	Chapter 16	Inflation, Disinflation, and Deflation 485
PART 3	Introduction to	Chapter 17	Crises and Consequences 513
	Macroeconomics	DADT 7	Events and Ideas
Chapter 6	Macroeconomics: The Big Picture 169	PART 7	
Chapter 7	GDP and the CPI: Tracking the Macroeconomy 191	Chapter 18	Macroeconomics: Events and Ideas 539
Chapter 8	Unemployment and Inflation 217	PART 8	The Open Economy
		Chapter 19	Open-Economy Macroeconomics 563
PART 4	Long-Run Economic Growth		
Chapter 9	Long-Run Economic Growth 245		nic Data Tables M-1 Check Your Understanding" Questions S-1
Chapter 10	Savings, Investment Spending, and the Financial System 279	Glossary G- Index I-1	S S S S S S S S S S S S S S S S S S S
Appendix	Toward a Fuller Understanding of		

CONTENTS

PART 1 What Is Economics?	of Line with the Economy's Productive Capacity 19 Principle #12: Government Policies Can Change Spending 19
►INTRODUCTION The Ordinary Business of Life1	ECONOMICS ➤ IN ACTION Adventures in Babysitting 20 BUSINESS CASE: How Priceline.com Revolutionized the Travel Industry 21
The Invisible Hand 2 My Benefit, Your Cost 3 Good Times, Bad Times 3 Onward and Upward 4 An Engine for Discovery 4	► CHAPTER 2 Economics Models: Trade-offs and Trade25 FROM KITTY HAWK TO DREAMLINER 25 Models in Economics: Some Important Examples 26
► CHAPTER 1 First Principles	Trade-offs: The Production Possibility Frontier 27 Comparative Advantage and Gains from Trade 33 Comparative Advantage and International Trade, in Reality 36 GLOBAL COMPARISON: Pajama Republics 37 Transactions: The Circular-Flow Diagram 37 ECONOMICS ➤ IN ACTION Rich Nation, Poor Nation 39 Using Models 40 Positive versus Normative Economics 40 When and Why Economists Disagree 41
Principle #4: People Usually Respond to Incentives, Exploiting Opportunities to Make Themselves Better Off 9	FOR INQUIRING MINDS: When Economists Agree 42 ECONOMICS ➤ IN ACTION Economists, Beyond the Ivory Tower 43
FOR INQUIRING MINDS: Cashing In at School 10 ECONOMICS ➤ IN ACTION Boy or Girl? It Depends on the Cost 10	BUSINESS CASE: Efficiency, Opportunity Cost, and the Logic of Lean Production 45
Interaction: How Economies Work 12 Principle #5: There Are Gains from Trade 12 Principle #6: Markets Move Toward Equilibrium 13	CHAPTER 2 APPENDIX Graphs in Economics
Principle #7: Resources Should Be Used Efficiently to Achieve Society's Goals 15 Principle #8: Markets Usually Lead to Efficiency 16 Principle #9: When Markets Don't Achieve Efficiency, Government Intervention Can Improve Society's Welfare 16	Graphs, Variables, and Economic Models 51 How Graphs Work 51 Two-Variable Graphs 51 Curves on a Graph 53 A Key Concept: The Slope of a Curve 54 The Slope of a Linear Curve 54
ECONOMICS ➤ IN ACTION Restoring Equilibrium on the Freeways 17 Economy-Wide Interactions 18 Principle #10: One Person's Spending Is Another Person's Income 18	Horizontal and Vertical Curves and Their Slopes 55 The Slope of a Nonlinear Curve 56 Calculating the Slope Along a Nonlinear Curve 56 Maximum and Minimum Points 58

Why Governments Control Prices 104

Problems in Interpreting Numerical Graphs 62 PART 2 Supply and Demand CHAPTER 3 Supply and Demand A NATURAL GAS BOOM 67 Supply and Demand: A Model of a Competitive Market 68 FOR INQUIRING MINDS: Mumbai's Rent-Control Millionaires 109 So Why Are There Price Ceilings? 110 ECONOMICS ➤ IN ACTION Price Controls in Venezuela: "You Buy What They Have" Price Floors 111 How a Price Floor Causes Inefficiency 113 GLOBAL COMPARISON: Check Out Our Low, Low Wages! 11 So Why Are There Price Floors? 116	110
"You Buy What They Have" ▶ CHAPTER 3 Supply and Demand	110
A NATURAL GAS BOOM 67 How a Price Floor Causes Inefficiency 113 Supply and Demand: A Model of a Competitive GLOBAL COMPARISON: Check Out Our Low, Low Wages! 1	
Supply and Demand: A Model of a Competitive GLOBAL COMPARISON: Check Out Our Low, Low Wages! 1	
O M// A TI D: FI O 446	
market vo	aid
The Demand Curve 69 ECONOMICS ➤ //N ACT/ON The Rise and Fall of the Unp	
The Demand Schedule and the Demand Curve 69	
The Anatomy of Quentity Controls 119	
GLOBAL COMPARISON: Pay More, Pump Less 71 Understanding Shifts of the Demand Curve 73 The Costs of Quantity Controls 121	
ECONOMICS ➤ IN ACTION Beating the Traffic 78 ECONOMICS ➤ IN ACTION Crabbing, Quotas, and Saving Lives in Alaska 122	
The Supply Curve 79 The Supply Schedule and the Supply Curve 79 Shifts of the Supply Curve 80 BUSINESS CASE: Medallion Financial: Cruising Right Along 124	
Understanding Shifts of the Supply Curve 81 CHAPTER 5 International Trade	131
ECONOMICS ➤ IN ACTION Only Creatures Small THE EVERYWHERE PHONE 131	
and Pampered 85 Comparative Advantage and International Trade 1	32
Supply, Demand, and Equilibrium 86 Finding the Equilibrium Price and Quantity 86 Production Possibilities and Comparative Advantage, Revisited 133	
Why Do All Sales and Purchases in a Market The Gains from International Trade 135	
Take Place at the Same Price? 87 Why Does the Market Price Fall If It Is Above Advantage 136 Comparative Advantage versus Absolute Advantage 136	
the Equilibrium Price? 88 GLOBAL COMPARISON: Productivity and Wages Around Why Does the Market Price Rise If It Is Below the World 137	
the Equilibrium Price? 88 Using Equilibrium to Describe Markets 89 Sources of Comparative Advantage 138	
ECONOMICS ➤ IN ACTION The Price of Admission 89 FOR INQUIRING MINDS: Increasing Returns to Scale and International Trade 140	
Changes in Supply and Demand 90 What Happens When the Demand Curve Shifts 91 ECONOMICS ➤ IN ACTION How Hong Kong Lost Its Shirts 140	
What Happens When the Supply Curve Shifts 92 Supply, Demand, and International Trade 141	
Simultaneous Shifts of Supply and Demand Curves 93 The Effects of Imports 142	
FOR INQUIRING MINDS: Tribulations on the Runway 94 The Effects of Exports 144	
ECONOMICS ➤ IN ACTION The Cotton Panic and International Trade and Wages 146	
Crash of 2011 95 ECONOMICS ➤ IN ACTION Trade, Wages, and Land Pri Competitive Markets—And Others 96 in the Nineteenth Century 1	
BUSINESS CASE: An Uber Way to Get a Ride 97 The Effects of Trade Protection 148	
The Effects of a Tariff 148 CHAPTER 4 Price Controls and The Effects of an Import Quota 150	
Quotas: Meddling with Markets	
RIG CITY NOT-SO-RRIGHT IDEAS 103 The Political Economy of Trade Protection 152	:d

Arguments for Trade Protection 152

The Politics of Trade Protection 152	International Imbalances 183		
International Trade Agreements and the World Trade	ECONOMICS ➤ IN ACTION Spain's Costly Surplus 184		
Organization 153	BUSINESS CASE: The Business Cycle and the Decline of		
FOR INQUIRING MINDS: Tires Under Pressure 154 Challenges to Globalization 154	Montgomery Ward 186		
ECONOMICS ➤ IN ACTION Beefing Up Exports 156	► CHAPTER 7 GDP and the CPI: Tracking		
BUSINESS CASE: Li & Fung: From Guangzhou to You 158	the Macroeconomy191		
	THE NEW #2 191		
CHAPTER 5 APPENDIX Consumer and	The National Accounts 192		
Producer Surplus163	The Circular-Flow Diagram, Revisited and		
Consumer Surplus and the Demand Curve 163	Expanded 192 Gross Domestic Product 195 Calculating GDP 196		
Willingness to Pay and the Demand Curve 163			
Willingness to Pay and Consumer Surplus 164	•		
Producer Surplus and the Supply Curve 165	FOR INQUIRING MINDS: Our Imputed Lives 197		
Cost and Producer Surplus 165	FOR INQUIRING MINDS: Gross What? 200 What GDP Tells Us 201		
The Gains from Trade 167	ECONOMICS ➤ IN ACTION Creating the National		
	Accounts 201		
PART 3 Introduction to	Real GDP: A Measure of Aggregate Output 202		
Macroeconomics	Calculating Real GDP 202		
	What Real GDP Doesn't Measure 203		
► CHAPTER 6 Macroeconomics:	GLOBAL COMPARISON: GDP and the Meaning of Life 204		
The Big Picture169	ECONOMICS ➤ IN ACTION Miracle in Venezuela? 205		
THE PAIN IN SPAIN 169	Price Indexes and the Aggregate Price Level 205		
The Nature of Macroeconomics 170	Market Baskets and Price Indexes 206		
Macroeconomic Questions 170	The Consumer Price Index 207		
Macroeconomics: The Whole Is Greater Than the Sum	Other Price Measures 208		
of Its Parts 171	ECONOMICS ➤ IN ACTION Indexing to the CPI 209		
Macroeconomics: Theory and Policy 171	BUSINESS CASE: Getting a Jump on GDP 211		
ECONOMICS ➤ IN ACTION Fending Off Depression 172	► CHAPTER 8 Unemployment		
The Business Cycle 173	and Inflation217		
Charting the Business Cycle 174			
The Pain of Recession 175	The Unemployment Rate 218		
FOR INQUIRING MINDS: Defining Recessions and	Defining and Measuring Unemployment 218		
Expansions 176 Taming the Business Cycle 177	The Significance of the Unemployment Rate 219		
GLOBAL COMPARISON: Slumps Across the Atlantic 177	Growth and Unemployment 221		
ECONOMICS ➤ IN ACTION Comparing Recessions 178	ECONOMICS ➤ IN ACTION Failure to Launch 223		
Long-Run Economic Growth 178	The Natural Rate of Unemployment 224		
	Job Creation and Job Destruction 224		
FOR INQUIRING MINDS: When Did Long-Run Growth Start? 180	Frictional Unemployment 225		
ECONOMICS ➤ IN ACTION A Tale of Two Countries 180	Structural Unemployment 227		
Inflation and Deflation 181	The Natural Rate of Unemployment 229		
The Causes of Inflation and Deflation 181	GLOBAL COMPARISON: Natural Unemployment Around the OECD 230		
The Pain of Inflation and Deflation 182	Changes in the Natural Rate of Unemployment 230		
ECONOMICS ➤ IN ACTION A Fast (Food) Measure of	ECONOMICS > IN ACTION Structural Unemployment in		
Inflation 182	East Germany 232		

BUSINESS CASE: How Boeing Got Better 274

Inflation and Deflation 233	► CHAPTER 10 Savings, Investment			
The Level of Prices Doesn't Matter 233	Spending, and the			
But the Rate of Change of Prices Does 234	Financial System279			
Winners and Losers from Inflation 237				
Inflation Is Easy; Disinflation Is Hard 238	FUNDS FOR FACEBOOK 279			
ECONOMICS ➤ IN ACTION Israel's Experience with Inflation 239	Matching Up Savings and Investment Spending 280 The Savings-Investment Spending Identity 280			
BUSINESS CASE: Day Labor in the Information Age 240	FOR INQUIRING MINDS: Who Enforces the Accounting? 283 The Market for Loanable Funds 284			
PART 4 Long-Run Economic Growth	FOR INQUIRING MINDS: Using Present Value 285 ECONOMICS ➤ IN ACTION Sixty Years of U.S. Interest Rates 292			
► CHAPTER 9 Long-Run Economic Growth	The Financial System 293			
245	Three Tasks of a Financial System 294			
AIRPOCALYPSE NOW 245	Types of Financial Assets 296			
Comparing Economies Across Time and Space 246	Financial Intermediaries 297			
Real GDP per Capita 246	GLOBAL COMPARISON: Bonds Versus Banks 299			
Growth Rates 248	ECONOMICS ➤ IN ACTION Banks and the South Korean			
ECONOMICS ➤ IN ACTION India Takes Off 249	Miracle 300			
The Sources of Long-Run Growth 250	Financial Fluctuations 301			
The Crucial Importance of Productivity 250	The Demand for Stocks 301			
Explaining Growth in Productivity 251	FOR INQUIRING MINDS: How Now, Dow Jones? 302			
Accounting for Growth: The Aggregate Production	The Demand for Other Assets 303			
Function 251	Asset Price Expectations 303			
What About Natural Resources? 255	FOR INQUIRING MINDS: Behavioral Finance 304			
ECONOMICS ➤ IN ACTION Is the End of Economic Growth in Sight? 256	Asset Prices and Macroeconomics 305			
Why Growth Rates Differ 257	ECONOMICS ➤ IN ACTION The Great American Housing Bubble 306			
Explaining Differences in Growth Rates 258	BUSINESS CASE: Grameen Bank: Banking Against			
FOR INQUIRING MINDS: Inventing R&D 259	Poverty 308			
GLOBAL COMPARISON: What's the Matter with Italy? 260				
The Role of Government in Promoting Economic	CHAPTER 10 APPENDIX Toward a Fuller			
Growth 260	Understanding			
FOR INQUIRING MINDS: The New Growth Theory 261	of Present Value313			
ECONOMICS ➤ IN ACTION Why Did Britain Fall Behind? 262	How to Calculate the Present Value of One-Year Projects 313			
Success, Disappointment, and Failure 263	How to Calculate the Present Value of Multiyear			
East Asia's Miracle 264	Projects 313			
Latin America's Disappointment 265	How to Calculate the Present Value of Projects with			
Africa's Troubles and Promise 265	Revenues and Costs 314			
ECONOMICS ➤ IN ACTION Are Economies Converging? 266	How to Calculate the Price of a Bond Using Present Value 315			
Is World Growth Sustainable? 268				
Natural Resources and Growth, Revisited 268	How to Calculate the Price of a Share of Stock Using Present Value 316			
Economic Growth and the Environment 270	TICSCIIL VAINC OTO			
ECONOMICS ➤ IN ACTION The Cost of Limiting Carbon 272				

PART 5 Short-Run Economic	FOR INQUIRING MINDS: What's Truly Flexible, What's Truly Sticky 360		
Fluctuations	Shifts of the Short-Run Aggregate Supply Curve 361		
	The Long-Run Aggregate Supply Curve 364		
► CHAPTER 11 Income and	From the Short Run to the Long Run 366		
Expenditure 317	ECONOMICS ➤ IN ACTION Sticky Wages in the Great Recession 367		
FROM BOOM TO BUST 317	The AD-AS Model 368		
The Multiplier: An Informal Introduction 318	Short-Run Macroeconomic Equilibrium 368		
ECONOMICS ➤ IN ACTION Sand State Slump 320	Shifts of Aggregate Demand: Short-Run Effects 369		
Consumer Spending 321	Shifts of the SRAS Curve 370		
Current Disposable Income and Consumer Spending 321	GLOBAL COMPARISON: Supply Shocks of the Twenty-first Century 372		
Shifts of the Aggregate Consumption Function 324	Long-Run Macroeconomic Equilibrium 372		
ECONOMICS ➤ IN ACTION Famous First Forecasting	FOR INQUIRING MINDS: Where's the Deflation? 375		
Failures 326 Investment Spending 327	ECONOMICS ➤ IN ACTION Supply Shocks Versus Demand Shocks in Practice 375		
The Interest Rate and Investment Spending 328	Macroeconomic Policy 376		
Expected Future Real GDP, Production Capacity, and Investment Spending 329	FOR INQUIRING MINDS: Keynes and the Long Run 377		
Inventories and Unplanned Investment Spending 330	Policy in the Face of Demand Shocks 377 Responding to Supply Shocks 378		
ECONOMICS ➤ <i>IN ACTION</i> Interest Rates and the U.S.	ECONOMICS ➤ IN ACTION Is Stabilization Policy		
Housing Boom 331	Stabilizing? 378		
The Income-Expenditure Model 332	BUSINESS CASE: Slow Steaming 380		
Planned Aggregate Spending and Real GDP 333	Ç		
Income–Expenditure Equilibrium 334	PART 6 Stabilization Policy		
The Multiplier Process and Inventory Adjustment 336	PART O Stabilization I only		
ECONOMICS ➤ IN ACTION Inventories and the End of a Recession 339	► CHAPTER 13 Fiscal Policy385		
BUSINESS CASE: What's Good for America Is Good for GM 341	HOW BIG IS BIG ENOUGH? 385		
CIVI 541	Fiscal Policy: The Basics 386		
CHAPTER 11 APPENDIX Deriving the Multiplier	Taxes, Purchases of Goods and Services, Government Transfers, and Borrowing 386		
Algebraically347	The Government Budget and Total Spending 387		
	Expansionary and Contractionary Fiscal Policy 388		
► CHAPTER 12 Aggregate Demand and	Can Expansionary Fiscal Policy Actually Work? 390		
Aggregate Supply349	A Cautionary Note: Lags in Fiscal Policy 391		
WHAT KIND OF SHOCK? 349	ECONOMICS ➤ IN ACTION What Was in the Recovery		
Aggregate Demand 350	Act? 392		
Why Is the Aggregate Demand Curve Downward Sloping? 351	Fiscal Policy and the Multiplier 393 Multiplier Effects of an Increase in Government		
The Aggregate Demand Curve and the Income-Expenditure Model 352	Purchases of Goods and Services 393 Multiplier Effects of Changes in Government Transfers		
Shifts of the Aggregate Demand Curve 354	and Taxes 394		
Government Policies and Aggregate Demand 357	How Taxes Affect the Multiplier 395		
ECONOMICS ➤ IN ACTION Moving Along the	ECONOMICS ➤ IN ACTION Austerity and the Multiplier 396		
Aggregate Demand Curve, 1979–1980 358	The Budget Balance 397		
19/9-1900 000	The Declarat Delegan and Marrows of Elith D. P. 1900		

Aggregate Supply 358

The Short-Run Aggregate Supply Curve 359

Should the Budget Be Balanced? 401

Balance 398

The Budget Balance as a Measure of Fiscal Policy 398

The Business Cycle and the Cyclically Adjusted Budget

ECONOMICS ➤ IN A	CTION Europe's Search for a Fiscal Rule 401	ECONOMICS ➤ IN ACTION The Fed's Balance Sheet, Normal and Abnormal 440		
Long-Run Implicati	ons of Fiscal Policy 402	The Evolution of the American Banking System 44	1	
Deficits, Surplu	uses, and Debt 403	The Crisis in American Banking in the Early Twentieth		
GLOBAL COMPARISON:	The American Way of Debt 404	Century 441		
	ed by Rising Government Debt 405 ebt in Practice 406	Responding to Banking Crises: The Creation of the Federal Reserve 442		
FOR INCLUDING MINDS:	What Happened to the Debt from World	The Savings and Loan Crisis of the 1980s 444		
TOR INQUIRING WINDS.	War II? 407	Back to the Future: The Financial Crisis of 2008 44	1	
Implicit Liabiliti	es 407	ECONOMICS ➤ <i>IN ACTION</i> Regulation After the 2008		
ECONOMICS ➤ IN A	CTION Are We Greece? 409	Crisis 447		
BUSINESS CASE: Her	e Comes the Sun 411	BUSINESS CASE: The Perfect Gift: Cash or a Gift Card? 4	49	
CHAPTER 13 APPENDI	x Taxes and the	► CHAPTER 15 Monetary Policy45	5	
	Multiplier417	THE MOST POWERFUL PERSON IN GOVERNMENT 455 The Demand for Money 456		
	Inner Dealdon and	The Opportunity Cost of Holding Money 456		
	loney, Banking, and	The Money Demand Curve 458		
_	ne Federal Reserve	Shifts of the Money Demand Curve 459		
S	system419	ECONOMICS ➤ IN ACTION A Yen for Cash 460		
FUNNY MONEY 419		Money and Interest Rates 461		
The Meaning of Mo	oney 420	The Equilibrium Interest Rate 461		
What Is Money		Two Models of Interest Rates? 463		
Roles of Money		Monetary Policy and the Interest Rate 463		
GLOBAL COMPARISON:		Long-Term Interest Rates 465		
Types of Mone		ECONOMICS ➤ IN ACTION The Fed Reverses Course 466		
Measuring the	Money Supply 423	Monetary Policy and Aggregate Demand 467		
FOR INQUIRING MINDS:	What's with All the Currency? 424	Expansionary and Contractionary Monetary Policy 4	67	
ECONOMICS ➤ IN A	CTION The History of the Dollar 425	Monetary Policy in Practice 468	01	
The Monetary Role	of Banks 426	The Taylor Rule Method of Setting Monetary Policy	69	
What Banks Do	o 426	Inflation Targeting 469		
The Problem of	f Bank Runs 427	GLOBAL COMPARISON: Inflation Targets 470		
Bank Regulation	n 428	The Zero Lower Bound Problem 471		
ECONOMICS ➤ IN A	CTION It's a Wonderful Banking System 429	ECONOMICS ➤ IN ACTION What the Fed Wants, the Fed Gets 471	ł	
Determining the M	oney Supply 430	Money, Output, and Prices in the Long Run 472		
How Banks Cr	eate Money 430	Short-Run and Long-Run Effects of an Increase in th	е	
Reserves, Banl Multiplier 432	k Deposits, and the Money	Money Supply 472 Monetary Neutrality 474		
The Money Mu	Itiplier in Reality 433	Changes in the Money Supply and the Interest Rate i	n	
ECONOMICS ➤ IN A	CT/ON Multiplying Money Down 434	the Long Run 474		
The Federal Reserv	ve System 435	ECONOMICS ➤ <i>IN ACTION</i> International Evidence of		
The Structure of	of the Fed 435	Monetary Neutrality 475		
What the Fed I Discount Rate	Does: Reserve Requirements and the 436	BUSINESS CASE: PIMCO Bets on Cheap Money 477		
Open-Market (Operations 437	CHAPTER 15 APPENDIX Reconciling the		
FOR INQUIRING MINDS:	Who Gets the Interest on the Fed's	Two Models of the Interest Rate	Q -1	
T	Assets? 439	The Interest Rate in the Short Run 481	O	
ine European	Central Bank 439	The Interest Rate in the Short Run 461 The Interest Rate in the Long Run 482		

► CHAPTER 16 Inflation, Disinflation, and Deflation485	The Consequences of Banking Crises 523 Banking Crises, Recessions, and Recovery 523
BRINGING A SUITCASE TO THE BANK 485	Why Are Banking-Crisis Recessions So Bad? 524
Money and Inflation 486 The Classical Model of Money and Prices 486	Governments Step In 525 ECONOMICS ➤ IN ACTION Banks and the Great Depression 527
The Inflation Tax 488	The 2008 Crisis and Its Aftermath 528
The Logic of Hyperinflation 489	Severe Crisis, Slow Recovery 528
ECONOMICS ➤ IN ACTION Zimbabwe's Inflation 491	Aftershocks in Europe 529
Moderate Inflation and Disinflation 491	The Stimulus-Austerity Debate 531
The Output Gap and the Unemployment Rate 492	The Lesson of the Post-Crisis Slump 532
FOR INQUIRING MINDS: Okun's Law 494 The Short-Run Phillips Curve 494	ECONOMICS ➤ IN ACTION If Only It Were the 1930s 532
FOR INQUIRING MINDS: The Aggregate Supply Curve and the	Regulation in the Wake of the Crisis 533
Short-Run Phillips Curve 496 Inflation Expectations and the Short-Run Phillips	ECONOMICS ➤ IN ACTION Bent Breaks the Buck 534
Curve 497	PART 7 Events and Ideas
ECONOMICS ➤ IN ACTION The Phillips Curve in the Great Recession 499	
Inflation and Unemployment in the Long Run 500	► CHAPTER 18 Macroeconomics:
The Long-Run Phillips Curve 500	Events and Ideas539
The Natural Rate of Unemployment, Revisited 502	A TALE OF TWO SLUMPS 539
The Costs of Disinflation 502	Classical Macroeconomics 540
GLOBAL COMPARISON: Disinflation Around the World 502	Money and the Price Level 540
ECONOMICS ➤ <i>IN ACTION</i> The Great Disinflation of the	The Business Cycle 540
1980s 503	ECONOMICS ➤ <i>IN ACTION</i> When Did the Business Cycle
Deflation 504	Begin? 540
Debt Deflation 504	The Great Depression and the Keynesian
Effects of Expected Deflation 505	Revolution 541
ECONOMICS ➤ <i>IN ACTION</i> Is Europe Turning	Keynes's Theory 542
Japanese? 506	FOR INQUIRING MINDS: The Politics of Keynes 543
BUSINESS CASE: Licenses to Print Money 508	Policy to Fight Recessions 544
► CHAPTER 17 Crises and	ECONOMICS ➤ IN ACTION The End of the Great Depression 544
Consequences513	Challenges to Keynesian Economics 545
FROM PURVEYOR OF DRY GOODS TO DESTROYER	The Revival of Monetary Policy 545
OF WORLDS 513	Monetarism 546
Banking: Benefits and Dangers 514	Limits to Macroeconomic Policy: Inflation and the
The Trade-off Between Rate of Return and Liquidity 514	Natural Rate of Unemployment 549 The Political Business Cycle 549
The Purpose of Banking 515	ECONOMICS ➤ <i>IN ACTION</i> The Fed's Flirtation with
Shadow Banks and the Re-emergence of Bank Runs 516	Monetarism 550
ECONOMICS ➤ IN ACTION The Day the Lights Went Out at Lehman 517	Rational Expectations, Real Business Cycles, and New Classical Macroeconomics 550
Banking Crises and Financial Panics 518	Rational Expectations 551
The Logic of Banking Crises 518	Real Business Cycles 552
Historical Banking Crises: The Age of Panics 520	FOR INQUIRING MINDS: Supply-Side Economics 552
Modern Banking Crises Around the World 521	ECONOMICS ➤ IN ACTION The 1970s in Reverse 553

ECONOMICS ➤ *IN ACTION* Erin Go Broke **522**

Consensus	and	Cor	ıflict	in	Modern
Macroeco	nom	nice	554		

Question 1: Is Expansionary Monetary Policy Helpful in Fighting Recessions? **554**

Question 2: Is Expansionary Fiscal Policy Effective in Fighting Recessions? **555**

Question 3: Can Monetary and/or Fiscal Policy Reduce Unemployment in the Long Run? 555

Question 4: Should Fiscal Policy Be Used in a Discretionary Way? **555**

Question 5: Should Monetary Policy Be Used in a Discretionary Way? **556**

Crises and Aftermath 556

ECONOMICS ➤ IN ACTION Lats of Luck 558

PART 8 The Open Economy

► CHAPTER 19 Open-Economy Macroeconomics...................563

SWITZERLAND DOESN'T WANT YOUR MONEY 563

Capital Flows and the Balance of Payments 564

Balance of Payments Accounts 564

FOR INQUIRING MINDS: GDP, GNP, and the Current Account 566

Modeling the Financial Account 568

GLOBAL COMPARISON: Big Surpluses 569

Underlying Determinants of International Capital Flows 571

FOR INQUIRING MINDS: A Global Savings Glut? 571
Two-Way Capital Flows 572

ECONOMICS ➤ IN ACTION The Golden Age of Capital Flows 572

The Role of the Exchange Rate 573

Understanding Exchange Rates 574
The Equilibrium Exchange Rate 574
Inflation and Real Exchange Rates 577
Purchasing Power Parity 579

FOR INQUIRING MINDS: Burgernomics 579

ECONOMICS ➤ *IN ACTION* Low-Cost America **580**

Exchange Rate Policy 581

Exchange Rate Regimes **582**How Can an Exchange Rate Be Held Fixed? **582**The Exchange Rate Regime Dilemma **584**

FOR INQUIRING MINDS: From Bretton Woods to the Euro 584

ECONOMICS ➤ *IN ACTION* China Pegs the Yuan **585**

Exchange Rates and Macroeconomic Policy 586

- 1. Devaluation and Revaluation of Fixed Exchange Rates 586
- 2. Monetary Policy Under Floating Exchange Rates **587**
- 3. International Business Cycles 588

ECONOMICS ➤ IN ACTION The Little Currency That Could 589

BUSINESS CASE: A Yen for Japanese Cars 591

Macroeconomic Data Tables M-1
Solutions to "Check Your Understanding" Questions S-1
Glossary G-1
Index I-1

"Stories are good for us, whether we hear them, read them, write them, or simply imagine them. But stories that we read are particularly good for us. In fact I believe they are essential."

Frank Smith, Reading: FAQ

The Importance of a Narrative Approach

More than a decade ago, when Robin and I began writing the first edition of this textbook, we had many small ideas: particular aspects of economics that we believed weren't covered the right way in existing textbooks. But we also had one big idea: the belief that an economics textbook could and should be built around narratives, that it should never lose sight of the fact that economics is, in the end, a set of stories about what people do.

Many of the stories economists tell take the form of models—for whatever else they are, economic models are stories about how the world works. But we believed that students' understanding of and appreciation for models would be greatly enhanced if they were presented, as much as possible, in the context of stories about the real world, stories that both illustrate economic concepts and touch on the concerns we all face as individuals living in a world shaped by economic forces.

Those stories have been integrated into every edition, including this one. Once again, you'll find them in the openers, in special features like Economics in Action, For Inquiring Minds, Global Comparison, and in our business cases. We have been gratified by the reception this storytelling approach has received and in this edition of *Macroeconomics* we continue to expand the book's appeal by including many new stories on a broad range of topics, and by updating and revising others. Specifically, there are 8 new opening stories, 19 new Economics in Actions, and 8 new business cases. As always, a significant number of the features that aren't completely new have been revised or updated.

We remain extremely fortunate in our reviewers, who have put in an immense amount of work helping us to make this book even better. And we are also deeply thankful to the users who have given us feedback, telling us what works and, even more important, what doesn't.

Despite the many changes in this new edition, we've tried to keep the spirit the same. This is a book about economics as the study of what people do and how they interact, a study very much informed by real-world experience.

Macroeconomics in the Fourth Edition: What's New?

The first edition of this textbook was published at a time of calm in the U.S. and world economies. In fact, at the time (in 2005), many economists believed that the so-called Great Moderation, an era of relative stability that began in the mid-1980s, would continue indefinitely. We chose, nonetheless, to put recessions and the policies governments use to fight them front and center, believing that the business cycle is still the core issue in macroeconomics. And subsequent events have both validated that decision and provided plenty of material to incorporate in each new edition. And so it is with this edition.

Above all, Robin and I hope that this fourth edition of *Macroeconomics* leaves students with the sense that they have learned a lot about the world they're living in, but we also believe that hard times in the world economy have, perversely, greatly improved our ability to teach macroeconomics. We can now vividly illustrate that macroeconomics really does make sense of the world and that it really matters. We hope you share our enthusiasm.

A Thorough Revision Reflecting Recent Events

The financial crisis of 2008 is slowly receding in the rearview mirror, but the aftershocks continue to reverberate, and most of the big changes since the third edition reflect those aftershocks. We have, of course, updated virtually every data-based figure and table in the book, but beyond that, we have updated or replaced

many of the real-world narratives that provide context for the analytical content, and which we believe make this book special.

This doesn't mean that we have torn up the basic analysis of previous editions. On the contrary, one little-appreciated aspect of world economic developments since the crisis is how well basic macroeconomic models have worked in tracking, for example, the effects of fiscal policy and monetary expansion. As a result, we make extensive use of recent events to illustrate macroeconomic principles and concepts, in a way that wouldn't have been possible in a more stable world.

This incorporation of recent developments literally begins at the start, in the first chapter: Chapter 6, "Macroeconomics, The Big Picture." Previously, we began by depicting mass unemployment in the 1930s; now we begin with a new chapter-opening story about mass unemployment in today's Spain ("The Pain in Spain").

Depression-type conditions are no longer something that happened long ago; as we show in Chapter 8, "Unemployment and Inflation," they're happening right now to young Europeans who are a lot like our students. And as we also show, even in America, college graduates have faced years of tough times and many students' families and friends will have experienced the pain of protracted unemployment firsthand, so we believe that the analysis has gained extra relevance.

Later on, we use recent data to demonstrate the validity of a number of key concepts. For example, macroeconomists talk about sticky wages that may not fall even in the face of unemployment; as we show in Chapter 12, "Aggregate Demand and Aggregate Supply," in recent years that stickiness has been dramatically illustrated by a surge in the number of workers whose wages don't change at all from year to year. Similarly, we don't need to appeal to events decades ago to support the concept of a short-run trade-off between unemployment and inflation, as we show in Chapter 16, "Inflation, Disinflation, Deflation." You can see that trade-off clearly by looking across advanced countries and seeing that where unemployment has risen, inflation has fallen the most.

Another example of how recent events have allowed us to look at macroeconomic concepts in a new way is the effect of fiscal policy. This used to be a very difficult topic to teach in a way that seemed real, because large discretionary changes in government spending hardly ever happened. That's no longer true. The U.S. stimulus program of 2009–2010 gave substance to the concept of expansionary fiscal policy that we illustrated in the third edition. But now, in the fourth edition, we have even more real-world experience. As we discuss in Chapter 13, "Fiscal Policy," since 2010 many but not all countries have imposed drastic fiscal austerity, and—as we discuss in the new Economics in Action,

"Austerity and the Multiplier"—international comparisons between countries with varying degrees of austerity make the discussion of fiscal impacts much more concrete and accessible.

Meanwhile, long-run fiscal issues—including concerns about solvency—have also become a lot less abstract. We see this in another new Economics in Action: "Are We Greece?", which nobody would have considered writing a few years ago.

What about the analysis of crises themselves? We already had a crisis chapter in the third edition, but it's now possible to say much more. Chapter 17, "Crises and Consequences," extends the story to cover the many aftershocks of the 2008 crisis, especially the successive waves of turmoil that have swept Europe. It also includes a discussion of Dodd-Frank financial reform, which is now a crucial part of the economic scene and parts of which are starting to show real results.

And there's more. For example, when we discuss open-economy macroeconomics in Chapter 19, we can illustrate the difference between fixed and floating exchange rates by comparing experiences around the European periphery, where Iceland and Latvia have followed dramatically different paths. One new Economics in Action illustrates how Latvia has taken on outsize significance in the debate over fiscal policy, serving as an example of successful austerity ("Lats of Luck"). Another looks at the advantages that Iceland, a country with its own currency, has had over euro-using countries, like Greece, when workers' wages needed to be cut during tough economic times ("The Little Currency That Could").

A Revision that Extends Beyond Post-Crisis Analysis

We don't want to convey the sense that all the changes in this edition reflect the aftermath of the financial crisis. We have also added a lot of new material in Chapter 9 on long-run growth, ranging from the all-too-visible effects of rapid growth on air quality in Beijing (in the opening story, "Airpocalypse Now"), to the disturbing collapse of productivity growth in Italy (in a new Global Comparison, "What's the Matter with Italy?"), to the costs of climate protection (in another new Economics in Action). Progress in air travel has helped illustrate one of our favorite themes, the often inconspicuous nature of progress. Today's jets look a lot like the jets of the 1960s, but they're vastly more efficient as we discuss in the new Chapter 9 business case, "How Boeing Got Better."

In this new edition, we pay particular attention to how changes in technology are transforming the economic landscape. For example, to illustrate market equilibrium we discuss the rise of Uber (in a new Chapter 3 business case, "An Uber Way to Get a Ride"). Similarly, the opening story in Chapter 5 on international trade illustrates how international supply chains have produced the latest iPhone.

We believe environmental concerns are one of the most pressing issues today and are a good means of sparking students' interest in economics. Chapter 3 on supply and demand has been changed to focus on the economic effects of fracking. There we trace the supply shocks and demand changes that gave rise to investment in the technology of fracking. Being careful not to take sides, we trace how the supply changes from fracking have significantly altered the equilibrium of the natural gas market. We take this new approach even further in applications throughout. In Chapter 9 on growth, we examine the financial costs and environmental benefits of limiting carbon emissions: in a new Economics in Action, "The Cost of Limiting Carbon," students learn that with the right incentives, growth and environmental damage need not go hand in hand. A new business case in the growth chapter illustrates how stimulus spending on concentrated thermal solar power plants has lead to job creation and environmental benefits ("Here Comes the Sun").

And as always, we pay great attention to integrating an international perspective, in our Global Comparison feature, but also in the many globally oriented applications and stories. All global examples are highlighted with the following icon:

> A listing of opening stories, Economics in Actions, For Inquiring Minds, Global Comparisons, and business cases can be found inside the front cover and on the facing page.

A New Online Feature: Work It Out Tutorials

This new feature ties together our textbook and the accompanying online course materials to offer students interactive assistance with solving one key problem in every chapter. Available in LounchPod, the new Work It Out feature includes an online tutorial that guides students through each step of the problem-solving process.

There are also choice-specific feedback and video explanations, providing interactive assistance tailored to each student's needs. Students can use the Work It Outs, along with the other offerings in LaunchPad, to independently test their comprehension of concepts, build their math and graphing skills, and prepare for class and exams.



Scan here for a sample Work It Out problem.

http://qrs.ly/sg49xiw

Advantages of This Book

Our basic approach to textbook writing is the same as it was in the first edition:

- Chapters build intuition through realistic examples. In every chapter, we use real-world examples, stories, applications, and case studies to teach the core concepts and motivate student learning. The best way to introduce concepts and reinforce them is through real-world examples; students simply relate more easily to them.
- Pedagogical features reinforce learning. We've crafted a genuinely helpful set of features that are described in the following Walkthrough, "Tools for Learning."
- Chapters are accessible and entertaining. We use a fluid and friendly writing style to make concepts accessible and, whenever possible, we use examples that are familiar to students.
- Although easy to understand, the book also prepares students for further coursework. There's no need to choose between two unappealing alternatives: a textbook that is "easy to teach" but leaves major gaps in students' understanding, or a textbook that is "hard to teach" but adequately prepares students for future coursework. We offer the best of both worlds.

Every chapter is structured around a common set of features that help students learn while keeping them engaged.

Supply and Demand

VIVID

speech

w York

nt was

CHAPTER

♦ What You Will Learn in This Chapter

- What a competitive market is and how it is described by the supply and demand model
- What the demand curve and the supply curve are
- The difference between movements along a curve and shifts of a curve
- How the supply and demand curves determine a market's equilibrium price and equilibrium quantity
- In the case of a shortage or surplus, how price moves the market back to equilibrium

A NATURAL GAS BOOM





The adoption of new drilling technologies lead to cheaper natural gas and vigorous protests

Chapter Overviews offer students a helpful preview of the key concepts they will learn about in the chapter.

greeted by more than 500 chanting and sign-toting supporters and opponents. Why the ruckus? Because upstate New York is a key battleground over the adoption of a relatively new method of producing energy supplies. Hydraulic fracturing, or fracking, is a method of extracting natural gas (and to a lesser extent, oil) from deposits trapped between layers of shale rock thousands of feet underground using—using powerful jets of chemicalladen water to release the gas. While it has been known for almost a century that the United States contains vast deposits of natural gas within these shale formations, they lay untapped because drilling for them was considered too difficult.

Until recently, that is. A few decades ago, new drilling technologies were developed that made it possible to reach these deeply embedded deposits. But what finally pushed energy companies to invest in and adopt these new extraction technologies was the high price of natural gas over the last decade. What a support of these high natural gas price a quadrupling

from 2002 to 2006? There were two principal factors—one reflecting the demand for natural gas, the other the supply of natural gas.

First, the demand side. In 2002, the U.S. economy was mired in recession; with economic activity low and job losses high, people and businesses cut back their energy consumption. For example, to save money, homeowners turned down their thermostats in winter and turned them up in the summer. But by 2006, the U.S. economy came roaring back, and natural gas consumption rose. Second, the supply side. In 2005, Hurricane Katrina devastated the American Gulf Coast, site of most of the country's natural gas production at the time. So by 2006 the demand for natural gas had surged while the supply of natural gas had been severely curtailed. As a result, in 2006 natural gas prices peaked at around \$14 per thousand cubic feet, up from around \$2 in 2002

Fast-forward to 2013: natural gas prices once again fell to \$2 per thousand cubic feet. But this time it wasn't a slow economy that was the principal explanation, it was the use of the new technologies. "Boom," "supply shock," and

"game changer" was how energy experts described the impact of these technologies on oil and natural gas production and prices. To illustrate, the United States produced 8.13 trillion cubic feet of natural gas from shale deposits in 2012, nearly doubling the total from 2010. That total increased again in 2013, to 9.35 trillion cubic feet of natural gas, making the U.S. the world's largest producer of both oil and natural gas—overtaking both Russia and Saudia Arabia.

The benefits of much lower natural gas prices have not only led to lower heating costs for American consumers, they have also cascaded through American industries, particularly power generation and transportation. Electricity-generating power plants are switching from coal to natural gas, and mass-transit vehicles are switching from gasoline to natural gas. (You can even buy an inexpensive kit to convert your car from gasoline to natural gas.) The effect has been so significant that many European manufacturers, paying four times more for gas than their U.S. rivals, have been forced to relocate plants to American soil to survive. In addition, the revived U.S. natural gas industry has directly created tens of thousands of new jobs.

Opening Stories Each chapter begins with a compelling story that is often integrated throughout the rest of the chapter. Many of the stories in this edition are new, including the one shown here.

67

Economics in Action

cases conclude every major text section. This much-lauded feature lets students immediately apply concepts they've read about to real phenomena.



Cities can reduce traffic congestion by raising the price of driving.

▼ Quick Review

- The supply and demand model is a model of a competitive market-one in which there are many buyers and sellers of the same good or service.
- The demand schedule shows how the quantity demanded changes as the price changes. A demand curve illustrates this relationship.
- The **law of demand** asserts that a higher price reduces the quantity demanded. Thus, demand curves normally slope downward.
- · An increase in demand leads to a rightward shift of the demand curve: the quantity demanded rises for any given price. A decrease in demand leads to a leftward shift: the quantity demanded falls for any given price. A change in price results in a change in the quantity demanded and a movement along the demand curve.
- The five main factors that can shift the demand curve are changes in (1) the price of a related good, such as a substitute or a **complement**, (2) income, (3) tastes, (4) expectations, and (5) the number of consumers.
- The market demand curve is the hor ontal sum of the **individual** nd curves of all consumers

ND DEMAND

ECONOMICS In Action



to dis-

identify which

Global Stamps

boxes, cases, and

applications are

global in focus.

Check Your

questions allow

immediately test

Solutions appear

at the back of the

their understanding

students to

of a section.

book.

Understanding

Beating the Traffic

ll big cities have traffic problems, and many local authorities courage driving in the crowded city center. If we think of a the city center as a good that people consume, we can use t of demand to analyze anti-traffic policies.

One common strategy is to reduce the demand for auto trips by prices of substitutes. Many metropolitan areas subsidize bus and hoping to lure commuters out of their cars. An alternative is to rais complements: several major U.S. cities impose high taxes on commo garages and impose short time limits on parking meters, both to and to discourage people from driving into the city.

A few major cities-including Singapore, London, Oslo, Stockholm, and Milan—have been willing to adopt a direct and politically controversial approach: reducing congestion by raising the price of driving. Under "congestion pricing" (or "congestion charging" in the United Kingdom), a charge is imposed on cars entering the city center during business hours. Drivers buy passes, which are then debited electronically as they drive by monitoring stations. Compliance is monitored with automatic cameras that photograph license plates.

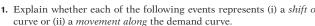
In 2012, Moscow adopted a modest charge for parking in certain areas in an attempt to reduce its traffic jams, considered the worst of all major cities. After the approximately \$1.60 charge was applied, city officials estimated that Moscow traffic decreased by 4%.

The current daily cost of driving in London ranges from £9 to £12 (about \$14 to \$19). And drivers who don't pay and are caught pay a fine of £120 (about \$192) for each transgression.

Not surprisingly, studies have shown that after the implementation of congestion pricing, traffic does indeed decrease. In the 1990s, London had some of the worst traffic in Europe. The introduction of its congestion charge in 2003 immediately reduced traffic in the city center by about 15%, with overall traffic falling by 21% between 2002 and 2006. And there has been increased use of substitutes, such as public transportation, bicycles, motorbikes, and ride-sharing. From 2001 to 2011, bike trips in London increased by 79%, and bus usage was up by 30%.

In the United States, the U.S. Department of Transportation has implemented pilot programs to study congestion pricing. For example, in 2012 Los Angeles County imposed a congestion charge on an 11-mile stretch of highway in central Los Angeles. Drivers pay up to \$1.40 per mile, the amount depending upon traffic

congestion, with a money-back guarantee that their average speed wi below 45 miles per hour. While some drivers were understandably at charge, others were more philosophical. One driver felt that the toll was to escape what often turned into a crawling 45-minute drive, saying, you're in a hurry to get home. You got to pay the price. If not, get stuc-



- a. A store owner finds that customers are willing to pay more for rainy days.
- **b.** When Circus Cruise Lines offered reduced prices for summer Caribbean, their number of bookings increased sharply.
- c. People buy more long-stem roses the week of Valentine's Day, ex prices are higher than at other times during the year.
- d. A sharp rise in the price of gasoline leads many commuters to join carpools in order to reduce their gasoline purchases.

Solutions appear at back of book

Check Your Understanding



Quick Reviews offer students a short, bulleted summary of key concepts in the section to aid understanding.

FOR INQUIRING MINDS

Tribulations on the Runway

You probably don't spend much time worrying about the trials and tribulations of fashion models. Most of them don't lead glamorous lives; in fact, except for a lucky few, life as a fashion model today can be very trying and not very lucrative. And it's all because of supply and demand.

Consider the case of Bianca Gomez, a willowy 18-year-old from Los Angeles, with green eyes, honey-colored hair, and flawless skin, whose experience was detailed in a Wall Street Journal article. Bianca began modeling while still in high school, earning about \$30,000 in modeling fees during her senior year. Having attracted the interest of some top designers in New York, she moved there after graduation, hoping to land jobs in leading fashion houses and photoshoots for leading fashion magazines.

But once in New York, Bianca entered the global market for fashion models. And it wasn't very pretty. Due



by a rightward shift of the supply curve in the market for fashion models, which would by itself tend to lower the price paid to models.

And that wasn't the only change in the market. Unfortunately for Bianca and others like her, the tastes of many of those who hire models have changed as well. Fashion magazines have come to prefer using celebrities such as Beyoncé on their pages rather than anonymous models, believing that their readers connect better with a familiar face. This amounts to a leftward shift of the demand curve for models—again reducing the equilibrium price paid to them.

This was borne out in Bianca's experiences. After paying her rent, her transportation, all her modeling expenses, and 20% of her earnings to her modeling agency (which markets her to prospective clients and books her

For Inquiring Minds

boxes apply economic concepts to real-world events in unexpected and sometimes surprising ways, generating a sense of the power and breadth of economics. The feature furthers the book's goal of helping students build intuition with real-world examples.

Global Comparison

boxes use real data from several countries and colorful graphs to illustrate how and why countries reach different economic outcomes. The boxes give students an international perspective that will expand their understanding of economics.



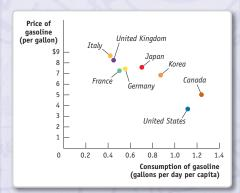
TABLE 3-2

When this

Pay More, Pump Less

or a real-world illustration of the law of demand, consider how gasoline consumption varies according to the prices consumers pay at the pump. Because of high taxes, gasoline and diesel fuel are more than twice as expensive in most European countries and in many East Asian countries than in the United States. According to the law of demand, this should lead Europeans to buy less gasoline than Americans—and they do. As you can see from the figure, per person, Europeans consume less than half as much fuel as Americans, mainly because they drive smaller cars with better mileage.

Prices aren't the only factor affecting fuel consumption, but they're probably the main cause of the difference between European and American fuel consumption per



.. supply decreases

Source: World Development Indicators and U.S. Energy Information Administration, 2013.

Factors That Shift Supply

PITFALLS

WHICH CURVE IS IT, ANYWAY?

When the price of some good or service changes, in general, we can say that this reflects a change in either supply or demand. But it is easy to get confused about which one. A helpful clue is the direction of change in the quantity. If the quantity sold changes in the same direction as the price—for example, if both the price and the quantity rise—this suggests that the demand curve has shifted. If the price and the quantity move in opposite directions, the likely cause is a shift of the supply curve.

Pitfalls boxes clarify concepts that are easily misunderstood by students new to economics.

. . supply increases



But when this

happens . . .

Summary Tables serve as a helpful study aid for readers. Many incorporate visuals to help students grasp important economic concepts.

Business Cases

close each chapter, applying key economic principles to real-life business situations in both American and international companies. Each case concludes with critical thinking questions.

BUSINESS CASE

An Uber Way to Get a Ride

n a densely populated city like New York City, finding a taxi is a relatively easy task on most days—stand on a corner, put out your arm and, usually, before long an available cab stops to pick you up. And even before you step into the car you will know approximately how much it will cost to get to your destination, because taxi meter rates are set by city regulators and posted for riders.

But at times it is not so easy to find a taxi—on rainy days, during rush hour, and at crowded locations where many people are looking for a taxi at the same time. At such times, you could wait a very long while before finding an available cab. As you wait, you will probably notice empty taxis passing you by—drivers who have quit working for the day and are headed home or back to the garage. There will be drivers who might stop, but then won't pick you up because they find your destination inconvenient. Moreover, there are times when it is simply impossible to hail a taxi—for example, during a snowstorm or on New Year's Eve when the demand for taxis far exceeds the supply.

In 2009 two young entrepreneurs, Garrett Camp and Travis Kalanick, founded Uber, a company that they believe offers a better way to get a ride. Using a smartphone app, Uber serves as a clearinghouse connecting people who want a ride to drivers with cars who are registered with Uber. Confirm your location using the Uber app and you'll be shown the available cars in your vicinity. Tap "book" and you receive a text saying your car—typically a spotless Lincoln Town Car—is on its way. At the end of your trip, fare plus tip are automatically deducted from your credit card. As of 2014 Uber operates in

70 cities around the world and booked more than \$1 billion in rides in 2013. Given that Uber provides personalized service and better quality cars, their fares are somewhat higher than regular taxi fares during normal driving days—a situation that customers seem happy with. However, the qualification during normal driving hours is an important one because at other times Uber's rates fluctuate. When a lot of people are looking for a car—such as during a snowstorm or on New Year's Eve—Uber uses what it calls surge pricing, setting the rate higher until everyone who wants a car at the going price can get one. So during a recent New York snowstorm, rides cost up to 8.25 times the standard price. Enraged, some of

Uber's customers have accused them of price gouging.

But according to Kalanick, the algorithm that Uber uses to determine the surge price is set to leave as few people as possible without a ride, and he's just doing what is necessary to keep customers happy. As he explains, "We do not own cars nor do we employ drivers. Higher prices are required in order to get cars on the road and keep them on the road during the busiest times." This explanation was confirmed by one Uber driver who said, "If I don't have anything to do and see a surge price, I get out there."

The second secon

WORK IT OUT



For interactive, step-by-step help in solving the following problem, visit LounchPad by using the URL on the back cover of this book.

19. The accompanying table gives the annual U.S. demand and supply schedules for pickup trucks.

Price of truck	Quantity of trucks demanded (millions)	Quantity of trucks supplied (millions)
\$20,000	20	14
25,000	18	15
30,000	16	16
35,000	14	17
40,000	12	18

- a. Plot the demand and supply curves using these schedules. Indicate the equilibrium price and quantity on your diagram.
- b. Suppose the tires used on pickup trucks are found to be defective. What would you expect to happen in the market for pickup trucks? Show this on your diagram.
- c Suppose that the U.S. Department of Transportation imposes costly regulations on manufacturers that cause them to reduce supply by one-third at any given price. Calculate and plot the new supply schedule and indicate the new equilibrium price and quantity on your diagram.

QUESTIONS FOR THOUGHT

- 1. Before Uber, how were prices set in the market for rides in New York City? Was it a competitive market?
- 2. What accounts for the fact that during good weather there are typically

PROBLEMS

- 1. A survey indicated that chocolate is the most popular flavor of ice cream in America. For each of the following, indicate the possible effects on demand, supply, or both as well as equilibrium price and quantity of chocolate ice cream.
- b. The market for St. Louis Rams cotton T-shirts
 Case 1: The Rams win the Super Bowl.
 Case 2: The price of cotton increases.
- c. The market for bagels

End-of-Chapter Reviews include a brief but complete summary of key concepts, a list of key terms, and a comprehensive, high-quality set of end-of-chapter Problems.

NEW! Work It Out appears in all end-of-chapter problem sets, offering students online tutorials that guide them step by step through solving key problems. Available in LounchPad.

SUMMARY

ing supply, they mean **shifts of the supply curve**—a change in the quantity supplied at any given price. An increase in supply causes a rightward shift of the supply causes.

der KEY TERMS

Competitive market, p. 68
Supply and demand model, p. 68
Demand schedule, p. 69
Quantity demanded, p. 69
Demand curve, p. 69

Substitutes, p. 74 Complements, p. 74 Normal good, p. 74 Inferior good, p. 74 Individual demand curve, p. 76 Movement along the supply curve, p. 80 Input, p. 82 Individual supply curve, p. 83 Equilibrium price, p. 86

Organization of This Book: What's Core, What's Optional

To help with planning your course, following is a list of what we view as core chapters and those that could be

considered optional, along with a brief description of the coverage in each chapter.

	Core	Optional
		Introduction: The Ordinary Business of Life Initiates students into the study of economics with basic terms and explains the difference between microeconomics and macroeconomics.
1.	First Principles Outlines 12 principles underlying the study of economics: principles of individual choice, interaction between individuals, and economy-wide interaction.	
2.	Economic Models: Trade-offs and Trade Employs two economic models—the production possibilities frontier and comparative advantage—as an introduction to gains from trade and international comparisons.	Chapter 2 Appendix: Graphs in Economics Offers a comprehensive review of graphing and math skills for students who would find a refresher helpful and to prepare them for better economic literacy.
3.	Supply and Demand Covers the essentials of supply, demand, market equilibrium, surplus, and shortage.	
4.	Price Controls and Quotas: Meddling with Markets Covers market interventions and their consequences: price and quantity controls, inefficiency, and deadweight loss.	
		5. International Trade Here we trace the sources of comparative advantage, consider tariffs and quotas, and explore the politics of trade protection, including coverage on the controversy over imports from low-wage countries.
		Chapter 5 Appendix: Consumer and Producer Surplus Introduces students to market efficiency, the ways markets fail, the roles of prices as signals, and property rights.
6.	Macroeconomics: The Big Picture Introduces the big ideas of macroeconomics with an overview of recessions and expansions, employment and unemployment, long-run growth, inflation versus deflation, and the open economy.	
7.	GDP and CPI: Tracking the Macroeconomy Explains how the numbers macroeconomists use are calculated and why, including the basics of national income accounting and price indexes.	
8.	Unemployment and Inflation Covers the measurement of unemployment, the reasons why positive employment exists even in booms, and the problems posed by inflation.	
9.	Long-Run Economic Growth Emphasizes an international perspective—economic growth is about the world as a whole—and explains why some countries have been more successful than others.	
10.	Savings, Investment Spending, and the Financial System Introduces students to financial markets and institutions, loanable funds and the determination of interest rates. Includes coverage of present value in the chapter proper and in an appendix.	Chapter 10 Appendix: Toward a Fuller Understanding of Present Value Expands on the coverage of present value in the chapter.

Core Optional

11. Income and Expenditure

Addresses the determinants of consumer and investment spending, introduces the famous 45-degree diagram, and explains the logic of the multiplier.

12. Aggregate Demand and Aggregate Supply

Provides the traditional focus on aggregate price level using the traditional approach to AD-AS. It also covers the ability of the economy to recover in the long run.

13. Fiscal Policy

Provides an analysis of the role of discretionary fiscal policy, automatic stabilizers, and long-run issues of debt and solvency.

14. Money, Banking, and the Federal Reserve System

Covers the roles of money, the ways in which banks create money, and the structure and the role of the Federal Reserve and other central banks.

15. Monetary Policy

Covers the role of Federal Reserve policy in driving interest rates and aggregate demand. It includes a section bridging the short and long run by showing how interest rates set in the short run reflect the supply and demand of savings in the long run.

16. Inflation, Disinflation, and Deflation

Covers the causes and consequences of inflation, the large cost deflation imposes on the economy, and the danger that disinflation leads the economy into a liquidity trap.

Chapter 11 Appendix: Deriving the Multiplier Algebraically

A rigorous and mathematical approach to deriving the multiplier.

Chapter 13 Appendix: Taxes and the Multiplier

A rigorous derivation of the roles of taxes in reducing the size of the multiplier and acting as an automatic stabilizer.

Chapter 15 Appendix: Reconciling the Two Models of the Interest Rate

This appendix explains why the loanable funds model (long-run discussions) and the liquidity preference approach (short-run discussions) are both valuable.

17. Crises and Consequences

Provides an up-to-date look at the recent financial crisis, starting with the Lehman Brothers collapse, integrating coverage about the dangers posed by banking, shadow banking, asset bubbles, and financial contagion.

18. Macroeconomics: Events and Ideas

Provides a unique overview of the history of macroeconomic thought, set in the context of changing policy concerns, and the current state of macroeconomic debates.

19. Open-Economy Macroeconomics

Analyzes special issues raised for macroeconomics in an open economy: a weak dollar, foreign accumulation of dollar reserves, and debates surrounding the euro.



Resources for Students and Instructors


www.macmillanhighered.com/launchpad/krugmanwellsmacro4

Our new course space, LounchPod combines an interactive e-Book with high-quality multimedia content and readymade assessment options, including LearningCurve adaptive quizzing. Pre-built, curated units are easy to assign or adapt with your own material, such as

readings, videos, quizzes, discussion groups, and more. LaunchPad also provides access to a gradebook that provides a clear window on performance for your whole class, for individual students, and for individual assignments.

For Students

LearningCurve is an adaptive quizzing engine that automatically adjusts questions to the student's mastery level. With LearningCurve activities, each student follows a unique path to understanding the material. The more questions a student answers correctly, the more difficult the questions become. Each question is written specifically for the text and is linked to the relevant e-Book section. LearningCurve also provides a personal study plan for students as well as complete metrics for instructors. Proven to raise student performance, LearningCurve serves as an ideal formative assessment and learning tool. For detailed information, visit http://learningcurveworks.com.



NEW Work It Out Tutorials New to this edition, these tutorials guide students through the process of applying economic analysis and math skills to solve the final problem in each chapter. Choice-specific feedback and video explanations provide students with interactive assistance for each step of the problem.

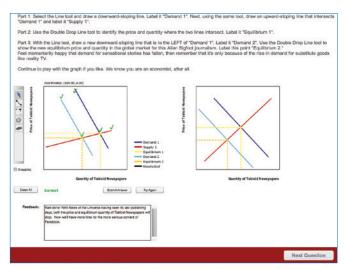
Economics in Action Based on the feature from the text, these real-life applications are accompanied by assessment and links to additional data.

Living Graphs Based on figures from the text, Living Graphs are animated and interactive graphs that first demonstrate a concept to students and then ask them to manipulate the graph or answer questions to check understanding.

Interactive Tutorials These interactive modules are designed to teach students key principles and concepts through example problems, animated graphs, and interactive activities.

For Instructors

Graphing Questions As a further question bank for instructors building assignments and tests, the electronically gradable graphing problems utilize our own robust graphing engine. In these problems, students will be asked to draw their response to a question, and the software will automatically grade that response. Graphing questions are tagged to appropriate textbook sections and range in difficulty level and skill.



Test Bank The Test Bank, coordinated by Doris Bennett, Jacksonville State University, provides a wide range of questions appropriate for assessing your students' comprehension, interpretation, analysis, and synthesis skills. The Test Bank offers multiple-choice, true/ false, and short-answer questions designed for comprehensive coverage of the text concepts. Questions are categorized according to difficulty level (easy, moderate, and difficult) and skill descriptor (definitional, conceptbased, critical thinking, and analytical thinking) and are tagged to their appropriate textbook section.

End-of-Chapter Problems The end-of-chapter problems from the text have been converted to a multiple-choice format with answer-specific feedback. These problems can be assigned in homework assignments or quizzes.

Practice and Graded Homework Assignments

Each LaunchPad unit contains prebuilt assignments, providing instructors with a curated set of multiplechoice and graphing questions that can be easily assigned for practice or graded assessment.

Instructor's Resource Manual The Instructor's Resource Manual, revised by Nora Underwood, University of Central Florida, is a resource meant to provide materials and tips to enhance the classroom experience as it provides chapter objectives, chapter outlines, and teaching tips and ideas.

Solutions Manual Prepared by the authors of the text, the Solutions Manual contains detailed solutions to all of the end-of-chapter problems from the textbook. Solutions to business case study Questions for Thought are also provided.

Interactive Presentation Slides This set of Interactive Presentation slides, designed by Solina Lindahl, CalPoly San Luis Obispo, is available as an alternative to traditional lecture outline slides. The slides are brief, interactive, and visually interesting to keep students' attention in class. They offer instructors the following:

- Additional graphics and animations to demonstrate key concepts
- Many additional (and interesting) real-world examples
- Hyperlinks to other relevant outside sources, including links to videos, that provide even more helpful real-world examples to illustrate key concepts
- Opportunities to incorporate active learning in your classroom

Additional Online Offerings



Aplia Worth/Aplia courses are all available with digital textbooks, interactive assignments, and detailed feedback. For a preview of

Aplia materials and to learn more, visit www.aplia.com/ worth.

www.saplinglearning.com



Sapling Learning provides the most effective interactive homework and instruction that improves student-learning outcomes

for the problem-solving disciplines.

Acknowledgments

We are indebted to the following reviewers, class testers, focus group participants, and other consultants for their suggestions and advice on previous editions.

Carlos Aquilar, El Paso Community College

Giuliana Campanelli Andreopoulos, William Patterson University

Seemi Ahmad, Dutchess Community College

Terence Alexander, Iowa State University

Morris Altman, University of Saskatchewan

Farhad Ameen, State University of New York, Westchester Community College

Dean Baim, Pepperdine University

Christopher P. Ball, Quinnipiac University

David Barber, Quinnipiac College

Janis Barry-Figuero, Fordham University at Lincoln Center

Sue Bartlett, University of South Florida

Hamid Bastin, Shippensburg University

Scott Beaulier, Mercer University

David Bernotas, University of Georgia

Marc Bilodeau, Indiana University and Purdue University, Indianapolis

Kelly Blanchard, Purdue University

Michael Bonnal, University of Tennessee, Chattanooga

Milicia Bookman, Saint Joseph's University

Anne Bresnock, California State Polytechnic University, Pomona

Douglas M. Brown, Georgetown University

Joseph Calhoun, Florida State University

Colleen Callahan, American University

Charles Campbell, Mississippi State University

Douglas Campbell, University of Memphis

Randall Campbell, Mississippi State University

Kevin Carlson, University of Massachusetts, Boston

Joel Carton, Florida International University

Andrew Cassey, Washington State University

Shirley Cassing, University of Pittsburgh

Sewin Chan, New York University

Mitchell M. Charkiewicz, Central Connecticut State University

Joni S. Charles, Texas State University, San Marcos

Adhip Chaudhuri, Georgetown University

Sanjukta Chaudhuri, University of Wisconsin, Eau Claire

Eric Chiang, Florida Atlantic University

Hayley H. Chouinard, Washington State University

Abdur Chowdhury, Marquette University Kenny Christianson, Binghamton University

Lisa Citron, Cascadia Community College

Steven L. Cobb, University of North Texas

Barbara Z. Connolly, Westchester Community College

Stephen Conroy, University of San Diego

Thomas E. Cooper, Georgetown University

Cesar Corredor, Texas A&M University and University of Texas, Tyler

Chad Cotti, University of Wisconsin, Oshkosh Jim F. Couch, University of Northern Alabama Maria DaCosta, University of Wisconsin, Eau Claire

Daniel Daly, Regis University

H. Evren Damar, Pacific Lutheran University

James P. D'Angelo, University of Cincinnati

Antony Davies, Duquesne University

Greg Delemeester, Marietta College

Patrick Dolenc, Keene State College

Christine Doyle-Burke, Framingham State College

Ding Du, South Dakota State University

Jerry Dunn, Southwestern Oklahoma State University

Robert R. Dunn, Washington and Jefferson College

Ann Eike, University of Kentucky

Harold Elder, University of Alabama

Tisha L. N. Emerson, Baylor University

Hadi Salehi Esfahani, University of Illinois

William Feipel, Illinois Central College

Rudy Fichtenbaum, Wright State University

David W. Findlay, Colby College

Mary Flannery, University of California, Santa Cruz

Sherman Folland, Oakland University

Robert Francis, Shoreline Community College

Amanda Freeman, Kansas State University

Shelby Frost, Georgia State University

Frank Gallant, George Fox University

Robert Gazzale, Williams College

Satyajit Ghosh, University of Scranton

Robert Godby, University of Wyoming

Fidel Gonzalez, Sam Houston State University

Michael G. Goode, Central Piedmont Community College

Douglas E. Goodman, University of Puget Sound

Marvin Gordon, University of Illinois at Chicago

Kathryn Graddy, Brandeis University

Alan Gummerson. Florida International University

Eran Guse, West Virginia University

Alan Day Haight, State University of New York, Cortland

Mehdi Haririan, Bloomsburg University

Clyde A. Haulman, College of William and Mary

Richard R. Hawkins, University of West Florida

Mickey A. Hepner, University of Central Oklahoma

Michael Hilmer, San Diego State University

Tia Hilmer, San Diego State University

Jane Himarios, University of Texas, Arlington

Jim Holcomb, University of Texas, El Paso

Don Holley, Boise State University

Alexander Holmes, University of Oklahoma

Julie Holzner, Los Angeles City College

Robert N. Horn, James Madison University

Scott Houser, Colorado School of Mines

Steven Husted, University of Pittsburgh

Hiro Ito, Portland State University

Mike Javanmard, Rio Hondo Community College

Jonatan Jelen, The City College of New York

Robert T. Jerome, James Madison University

Shirley Johnson-Lans, Vassar College

David Kalist, Shippensburg University

Lillian Kamal, Northwestern University

Roger T. Kaufman, Smith College

Elizabeth Sawyer Kelly, University of Wisconsin, Madison

Herb Kessel, St. Michael's College

Rehim Kilic, Georgia Institute of Technology

Grace Kim, University of Michigan, Dearborn

Miles Kimball, University of Michigan

Michael Kimmitt, University of Hawaii, Manoa

Robert Kling, Colorado State University

Colin Knapp, University of Florida

Sherrie Kossoudji, University of Michigan

Stephan Kroll, Colorado State University

Charles Kroncke, College of Mount Saint Joseph

Reuben Kyle, Middle Tennessee State University (retired)

Katherine Lande-Schmeiser, University of Minnesota, Twin Cities

Vicky Langston, Columbus State University

Richard B. Le, Cosumnes River College

Yu-Feng Lee, New Mexico State University

David Lehr, Longwood College

Mary Jane Lenon, Providence College

Mary H. Lesser, Iona College

Solina Lindahl, California Polytechnic Institute, San Luis Obispo

Haiyong Liu, East Carolina University

Jane S. Lopus, California State University, East Bay

María José Luengo-Prado, Northeastern University

Volodymyr Lugovskyy, Indiana University

Rotua Lumbantobing, North Carolina State University

Ed Lyell, Adams State College

John Marangos, Colorado State University

Ralph D. May, Southwestern Oklahoma State University

Mark E. McBride, Miami University (Ohio)

Wayne McCaffery, University of Wisconsin, Madison

Larry McRae, Appalachian State University

Mary Ruth J. McRae, Appalachian State University

Ellen E. Meade, American University

Meghan Millea, Mississippi State University

Norman C. Miller, Miami University (Ohio)

Michael Mogavero, University of Notre Dame

Khan A. Mohabbat, Northern Illinois University

Myra L. Moore, University of Georgia

Jay Morris, Champlain College in Burlington

Akira Motomura, Stonehill College

Gary Murphy, Case Western Reserve University